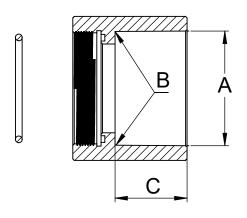
THREADED END CONNECTORS

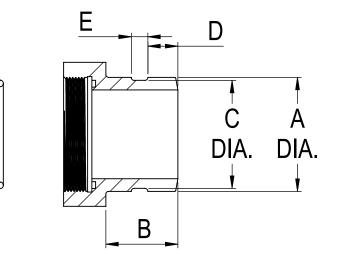


FEMALE SOCKET WELD END CONNECTOR KITS

VALVE SERIES	STANDARD	ENTRANCE <u>A</u>	BOTTOM <u>B</u>	DEPTH <u>C</u>	KIT PART NO.
	A.S.T.M. 2"	2.387"	2.369"	1.50"	1070256 (K524-UF08UEP)
<i>524</i>	I.S.O. NW-50	2.494"	2.481"	1.50"	1070260 (K524-UF50MEP)
	J.I.S. 50	2.376"	2.354"	1.50"	1071165 (K524-UF50JEP)
	A.S.T.M. 2-1/2"	2.889"	2.868"	1.81"	1070257 (K526-UF10UEP)
<i>526</i>	I.S.O. NW-65	2.970"	2.953"	1.81"	1070261 (K526-UF65MEP)
	J.I.S. 65	3.011"	2.984"	1.81"	1076600 (K526-UF65JEP)

MALE SOCKET WELD END CONNECTOR KITS

VALVE SERIES	STANDARD	DIAMETER A	DEPTH <u>B</u>	KIT PART NO.
524	A.S.T.M. 2"	2.375/2.370"	1.50"	1070264 (K524-UM08UEP)
524	I.S.O. NW-50	2.490/2.486"	1.50"	1070268 (K524-UM50MEP)
526	A.S.T.M. 2 1/2"	2.882/2.868"	1.69"	1070265 (K526-UM10UEP)
<i>J</i> 20	I.S.O. NW-65	2.965/2.953"	1.69"	1070269 (K526-UM65MEP)



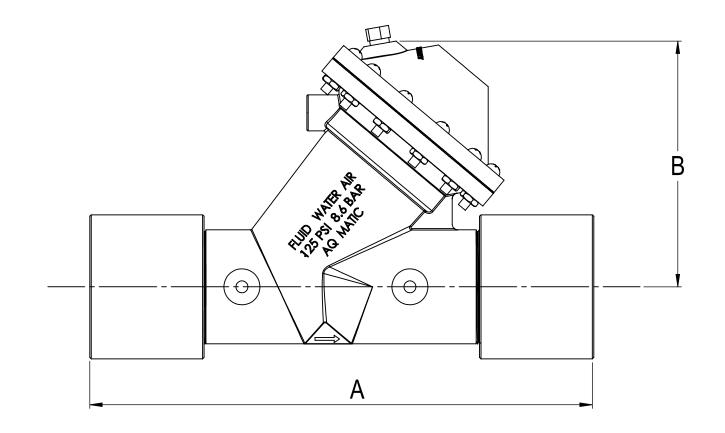
В

Α

DIA.

GROOVED END CONNECTOR KITS

VALVE SERIES	PIPE SIZE	DIAMETER <u>A</u>	DEPTH <u>B</u>	DIAMETER <u>C</u>	DEPTH D	WIDTH <u>E</u>	KIT PA
524	ASTM 2"	2.375/2.370"	1.50"	2.250"	.625"	.344"	4510478 (K5
526	ASTM 2 1/2"	2.882/2.868"	1.69"	2.720"	.625"	.344"	4510518 (K5



NOMINAL OVERALL DIMENSIONS

VALVE SERIES	PIPE SIZE	UNITS	LENGTH	HEIGHT <u>B</u>
524	2"	INCHES	10.50	5.06
524		MM	266.7	128.5
526	2-1/2"	INCHES	15.00	7.31
520	2-1/2	MM	381.0	185.7



	REVISIONS							
ECN	REV.	DESCRIPTION	DATE	APP'D				
	Α	RELEASE NEW DESIGN	07/25/01	VP				
1507	В	TRANSFER TO AQ TEMPLATE	05/15/19	KJB				
1608	С	ADD 4510478 ASSEMBLE, PART# 4510473	03/05/20	TRK				
1675	D	ADD 4510518 ASSEMBLE, PART# 4510517	03/16/20	TRK				
1941	E	COMBINE 2.5" AND 3.0" FLANGE, OBSOLETE 1075189 AND 1070251	09/02/21	SMH				

O-RING FOR END CONNECTORS

VALVE SERIES	MATERIAL	PART NO.	O-RING IDENTIFIER
524	E.P.D.M.	1071750 (ORE-226)	E
526	E.P.D.M.	1071753 (ORE-232)	E

NOTE: ALL CONNECTOR KITS CONTAIN (2) CONNECTORS AND (2) O-RINGS* (ONE KIT **REQ'D PER VALVE)**

*WHEN ORDERING KITS, INSERT O-RING **IDENTIFIER INTO PART NUMBER AS SHOWN IN** THE EXAMPLE BELOW:

2" FEMALE SOCKET WELD WITH E.P.D.M. O-RING • K524-UF08U<u>E</u>P

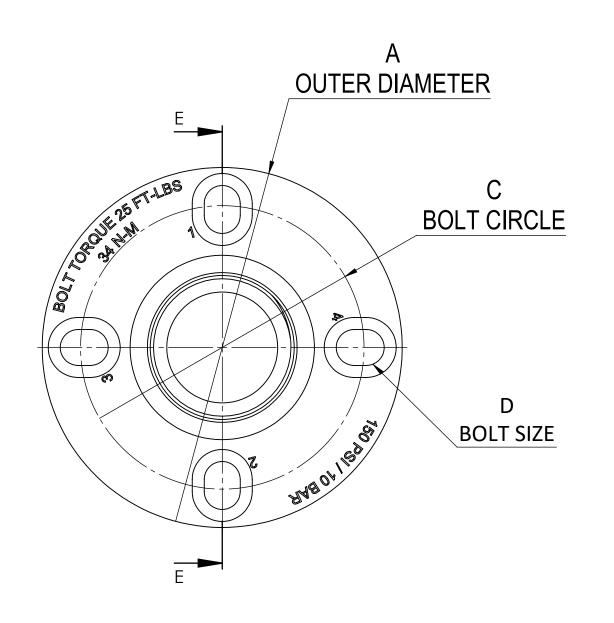
> O-RING IDENTIFIER

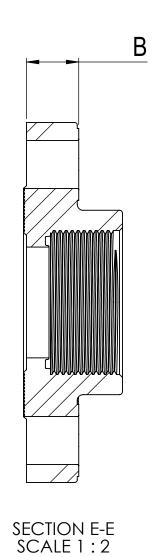
PART NO.

(524-UGO8UEP) (526-UG10UEP)

SEE DRAWING 1081309 FOR UNION END CONNECTORS & GROOVED ADAPTORS

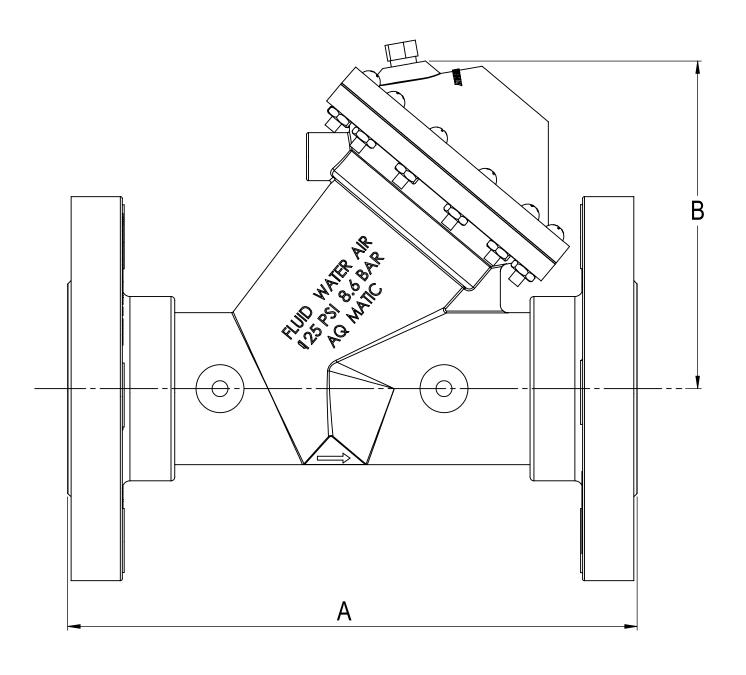
	THE COMPONENT, PART, OR ASSEMBLY DESCRIBED IN THIS DOCUMENT MUST COMPLY WITH THE EU (EUROPEAN UNION) DIRECTIVE: RoHS DIRECTIVE 2011/65/EC,					_	
S DOCUMENT IS SOLELY THE PROPERTY OF AQ-MATIC. RODUCTION, USE DISCLOSURE, OR TRANSMISSION OF THIS CUMENT OR DETAILS CONTAINED HEREIN, IN PART OR IN DLE, IS PROHIBITED WITHOUT THE WRITTEN CONSENT OF AQ- IC ENGINEERING. THIS DOCUMENT AND ANY COPIES SHALL BE URNED TO AQ-MATIC UPON WRITTEN REQUEST.	THIRD ANGLE			26	Matic	AQ-MATIC VALVES AND CONTROLS	
	APPROVALS	DATE					_
NOT SCALE DRAWING. DIMS. ARE IN INCHES [mm] ERPRET DIMS AND TOLERANCES PER ASME Y14.5M -1994 ESS OTHERWISE SPECIFIED:	drawn JWB	07/25/01	K524, K526 END CONNECTOR PARTS & KITS				
RNER FILLETS R.005020 [.127508]	CHECKED BY					ARIS&KIIS	
ERANCES: GLES : <u>+</u> 1° ACE .X: <u>+</u> .100 [2.54]			SIZE (C	DWG NO. 1078	150 REV.	
ACE .XX: ± .010 [0.25] ACE .XXX: ± .005 [0.13]	APPROVED		SCALE				-
			SCALE	1:1	SOLIDWORKS FORMAT	SHEET 1 OF 2	





|--|

	VALVE SERIES	STANDARD	DIAMETER <u>A</u>	THICKNESS	BOLT CIRCLE	BOLT SIZE	KIT PART NO.
	524	A.S.T.M 2"	6.00"	.75"	4.75"	5/8"	1070250 (K524-V)
E	526	A.S.T.M 2-1/2" OR 3"	7.50"	1.10"	5.50" - 6.00"	5/8"	1070252 (K526-T)



NOMINAL OVERALL DIMENSIONS

VALVE SERIES	PIPE SIZE	UNITS	LENGTH	HEIGHT <u>B</u>
524	2"	INCHES MM	9.00 228.6	5.06 128.5
526	2-1/2" OR 3"	INCHES MM	12.0 304.8	7.31 185.7



		REVISIONS		
ECN	REV.	DESCRIPTION	DATE	APP'D
		SEE SHEET 1 FOR ALL CHANGES.		

CONNECTOR KITS

O-RING FOR FLANGED END CONNECTOR

VALVE SERIES	MATERIAL	PART NO.
524	E.P.D.M	1071750
526	E.P.D.M	3024977

NOTE: ALL CONNECTOR KITS CONTAIN (2) CONNECTORS AND (2) O-RINGS* (ONE KIT REQ'D PER VALVE)

• SEE DRAWING 1081309 FOR UNION END CONNECTORS & GROOVED ADAPTORS

	THE COMPONENT, PART, OR ASSEMBLY DESCRIBED IN THIS DOCUMENT MUST COMPLY WITH THE EU (EUROPEAN UNION) DIRECTIVE: RoHS DIRECTIVE 2011/65/EC,					
IIS DOCUMENT IS SOLELY THE PROPERTY OF AQ-MATIC. PRODUCTION, USE DISCLOSURE, OR TRANSMISSION OF THIS CUMENT OR DETAILS CONTAINED HEREIN, IN PART OR IN HOLE, IS PROHIBITED WITHOUT THE WRITTEN CONSENT OF AQ- TIC ENGINEERING. THIS DOCUMENT AND ANY COPIES SHALL BE TURNED TO AQ-MATIC UPON WRITTEN REQUEST.	THIRD ANGLE		ac	Matic	AQ-MATIC VALVES AND CONTROLS	
	APPROVALS	DATE				
NOT SCALE DRAWING. DIMS. ARE IN INCHES [mm] TERPRET DIMS AND TOLERANCES PER ASME Y14.5M -1994 LESS OTHERWISE SPECIFIED: RNER FILLETS R.005020 [.127508] LERANCES: GLES: ±1° LACE .X: ±.015 [0.38] LACE .XX: ±.015 [0.13] LACE .XX: ±.005 [0.13]	DRAWN JWB	07/25/01	K524, K526 END CONNECTOR PARTS & KITS			
	CHECKED BY					
	APPROVED		SIZE C	owg NO. 1078	8150 REV	
			SCALE	SOLIDWORKS FORMAT	SHEET 2 OF 2	
				JOLID WORKS FORMAT	SHEEL Z OF Z	