

		_		
R	εv	'ISI	٥N	۱S

		REVISIONS			
ECN	REV.	DESCRIPTION	DATE	APP'D	
1280	М	CORRECTED REPAIR KIT-100# CALLOUT, UPDATE DW # TO 1084008	07/31/18	KJB	
1499	N	UPDATED ITEM NO. 11 PART NO.: WAS 1242718 NOW 1071744	06/17/19	KJB	
1628	Р	CORRECT MINOR ERRORS, STANDARDIZE LAYOUT	01/15/20	PMJ	
1846	R	MODEL NUMBERS ADDED, HATCHING UPDATED	2/22/2021	PMJ	
1857	S	INSTRUCTIONS FOR REPAIR KITS ADDED	3/4/2021	PMJ	D
2133	Т	REPLACED 1073312 WITH 4510752 SPIRAL RETAINING RING	8/7/2023	TRK	

໌9)

NOTE: REPLACEMENT COMPONENTS UNIQUE TO FAILSAFE DESIGN ARE AVAILABLE AS A REPAIR KIT ONLY. SEE SHEET 2 FOR KIT DETAILS.

	MODEL	DESCRIPTION		1079700 QTY.	1071291 QTY.	1071294 QTY.				
	V531-410K	BODY, 531, VALVE	NOR	YL		1				
	ORB-208	O-RING, 2-208	BUN	IA		1				
	ORB-232	O-RING, 2-232	BUN	A	1					
	ORE-218	O-RING, 2-218	EPD	М	2					
	ORE-223	O-RING, 2-223	EPD	М		2				
Ρ	V531-171	SPRING, COMPRESSION	SS		-	1	1			
	V531-110	DISC	EPD	М		1				
	ORE-210	O-RING, 2-210	EPD	М		2				
R	V531-172	SPRING, 531 (FS30 & FS100)	SS			1				
, I	V531-172	PLATE, UPPR DPHRGM (FAILSAFE)	SS			1				
3,	V531-593	RING, SPIRAL RETAINING, 531	SS		1			1		
,	V531-446	PLATE, LWR DPHRGM (FAILSAFE)	SS		1					
60	V531-592	SCREW, FAILSAFE, 531	SS		1					
4	V531-596	BASE, SPRING SUPPORT	SS		1					
R	V531-597	RING, RETAINER (FOR ADJUST FS)	SS		1					
SI	V531-532	SHAFT, 531, FAILSAFE	NORYL	., SS	1					
L	V531-495K	VALVE CAP, 531 FAILSAFE	ALU	М	1					
С	V535-080K	NUT, SOCKET RETAINING, 535 PIPE	NOR	YL		1				
76	WAS-0025	WASHER, (1.00X.686X.060)	SS			1				
	V531-491	SHAFT GUIDE, 531	PV	2	1			1		
C		CAP PLUG, 1-1/2 X 1"	LDP	Е	1					
T	V531-093K	NUT, DISC RETAINING, 531			- 1 -		-			
	V531-100	DIAPHRAGM, 531			-	1	-			
Ν	V531-080K	NUT, RETAINING, 531			-	2	-			
T	V531-093K	NUT, DISC RETAINING, 531			1	1	1			

	THE COMPONENT, PART, OF RoHS DIRECTIVE 2011/65/EC			ENT MUST COMPLY WITH THE EU (EURO	PEAN UNION) DIRECTIVE:	
DOCUMENT IS SOLELY THE PROPERTY OF AQ-MATIC DDUCTION, USE DISCLOSURE, OR SMISSION OF THIS DOCUMENT OR DETAILS CONTAINED N, IN PART OR IN WHOLE, IS PROHIBITED WITHOUT	THIRD ANGLE		ac	Matic	AQ-MATI	
/RITTEN CONSENT OF AQ-MATIC ENGINEERING. THIS MENT AND ANY COPIES SHALL BE RNED TO AQ-MATIC UPON WRITTEN EST.	APPROVALS	DATE			_	
DT SCALE DRAWING. DIMS. ARE IN INCHES [mm] PRET DIMS AND TOLERANCES PER ASME Y14.5M -1994 SS OTHERWISE SPECIFIED:	DRAWN TMS	05/21/10	CATALOG SHEET, 531 FAILSAFE, VALVE			
ER FILLETS R.005020 [.127508] RANCES: ES : ± 1° CE .X: ± .100 [2.54]	CHECKED BY		SIZE C	DWG NO. 108400		REV. T
CE .XX: ± .010 [0.25] CE .XXX: ± .005 [0.13]	APPROVED		SCALE 3:4	SOLIDWORKS FORMAT	SHEET 1 OF 2	

D

С

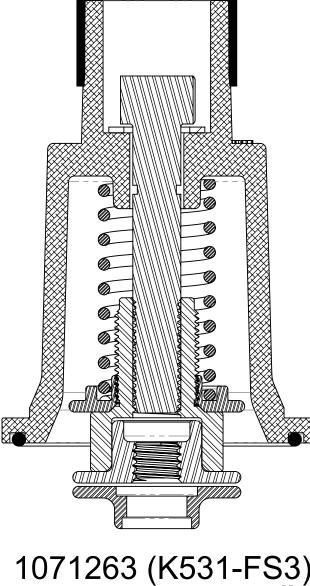
В

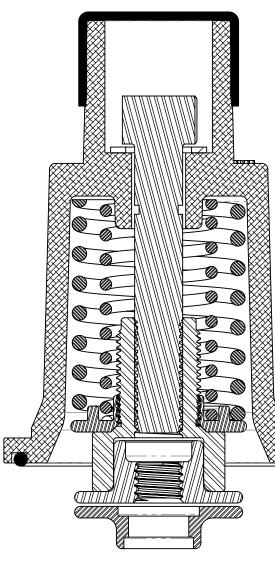
Α

3

CAP REPLACEMENT INSTRUCTIONS:

- 1. TURN SCREW (16) OF OLD CAP CLOCKWISE UNTIL SPRINGS ARE FULLY COMPRESSED.
- 2. UNSCREW CAP NUT (21) AND REMOVE OLD CAP ASSEMBLY.
- 3. PLACE O-RING (3) INTO BOTTOM GROOVE IN CAP ASSEMBLY.
- 4. PLACE NEW CAP ASSEMBLY ON VALVE AND TIGHTEN CAP NUT (21).
- 5. TURN SCREW (16) OF NEW CAP COUNTERCLOCKWISE UNTIL CONTACT IS MADE WITH UPPER DIAPHRAGM PLATE (13) WHILE IN CLOSED POSITION.





1071264 (K531-FS6) **REPAIR KIT - 60#**

1071263 (K531-FS3) REPAIR KIT - 30#

REPAIR KITS					
REPAIR KIT NO.	PART NUMBERS INCLUDED				
1071263 (K531-FS3)	3,12,13,15,16,17,18,22,24				
1071264 (K531-FS6)	3,6,12,13,15,16,17,18,22,24				
1071262 (K531-FS1)	3,6,12,13,15,16,17,18,22,24				

VALVE SERIES	30# FAILSAFE #TURNS UP FROM BOTTOM	60# FAILSAFE #TURNS UP FROM BOTTOM	100# FAILSAFE #TURNS UP FROM BOTTOM
531	7	0	9

NOTES:

1. REPAIR KIT IS TO BE SHIPPED TO CUSTOMER IN A FULLY COMPRESSED STATE.

3

THIS DOCU REPRODU HEREIN, IN DOCUMEN REQUEST DO NOT SO INTERPRE UNLESS O CORNER F TOLERAN ANGLES : 1 PLACE 2 PLACE 3 PLACE

2

4

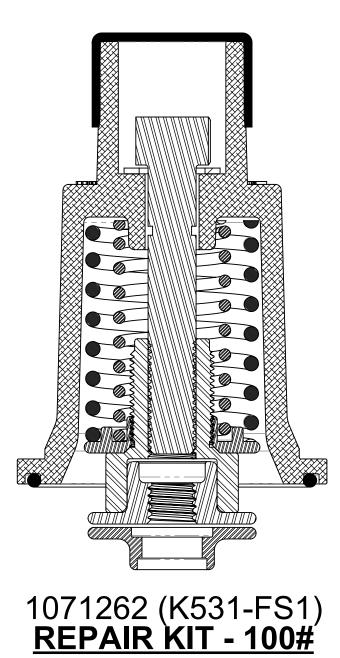
	REVISIONS					
ECN	REV.	DESCRIPTION	DATE	APP'D		
		SEE SHEET ONE FOR A LIST OF CHANGES.				

D

С

В

А



	THE COMPONENT, PART, OR ASSEMBLY DESCRIBED IN THIS DOCUMENT MUST COMPLY WITH THE EU (EUROPEAN UNION) DIRECTIVE: Rohs DIRECTIVE 2011/65/EC,							
UMENT IS SOLELY THE PROPERTY OF AQ-MATIC CTION, USE DISCLOSURE, OR SION OF THIS DOCUMENT OR DETAILS CONTAINED N PART OR IN WHOLE, IS PROHIBITED WITHOUT	THIRD ANGLE		ac	Matic	AQ-MAT			
TEN CONSENT OF AQ-MATIC ENGINEERING. THIS IT AND ANY COPIES SHALL BE D TO AQ-MATIC UPON WRITTEN	APPROVALS	DATE						
CALE DRAWING. DIMS. ARE IN INCHES [mm] T DIMS AND TOLERANCES PER ASME Y14.5M -1994 THERWISE SPECIFIED:	DRAWN TMS	05/21/10	CATAL	OG SHEET, 531 F	AILSAFE, VAI	LVE		
FILLETS R.005020 [.127508] CES: ±1° X: ±.100 [2.54] XX: ±.010 [0.25]	CHECKED BY		SIZE C	DWG NO. 108400	8	REV.		
XXX: ±.005 [0.13]			SCALE 1:1	SOLIDWORKS FORMAT	SHEET 2 OF 2			



2